
TY30-VS



Digitizing.



Cutting Wheel.



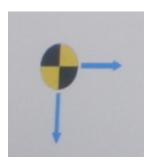
Manual – Auto.




TeamViewer (Need Internet connection) for troubleshooting.



Select Auto/ manual Spindle.



Machine Home (Z and X zero position).



Air on / Off.



Home Page.



Work Light.



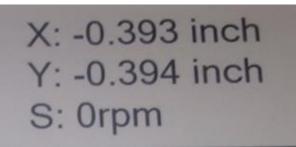
Fast / Slow



Continue / Incremental.



Increment.



DRO display and spindle RPM



Using USB for transfer file.



Copy Files between control and external USB.

Copy program from control to external USB



Copy file from USB to control.

A B C D E F G H I J K L M N O P Q R S T U V W X Y Z	
press arrow key up to copy file to control Removable 7.34Gb Open USB file	
22.xml Select file you want to copy TY30VS Backup_201866_194756 TY30VS Backup_201866_194814 TY30VS Backup_201866_194920 TY30VS Backup_201866_19499	